



## Our Composite Doors come with 10 year guarantee. Contact our office to find out more

# WHY CHOOSE OUR COMPOSITE DOORS

- ✓ Over 250 colour combinations inside & out
- 48mm solid timber core
- Outstanding 1.4 W/m2K u-Value
- Highly advanced secure locking system
- Chamfered or sculptured frames
- All locks compliant to PAS-24: 2016
- ABS security cylinder as standard

Please Note: All images shown within this brochure are for illustration purposes only.

## INTRODUCTION

Here at Uniseal we offer a large range of composite doors so whether your style is traditional or more contemporary we have a door to suit you.

Our composite doors are manufactured to the highest standards and are 48mm thick which is nearly 10% thicker than most alternatives. They are manufactured with a TriSeal frame for better weatherproofing and performance with a crosslaminated Albasia Falcata timber core offering thermal efficiency and maximum security.

There's no need to worry about painting or varnishing, as all our doors are completely encapsulated within a high performance CoolSkin technology to withstand extreme temperature changes.

On top of all this performance and security our composite doors also offer a U-value of just 1.4 W/ m2K making them the best on the market for thermal efficiency and ultimately helping with the rising energy bills.



### SECURITY LOCKED IN....INTRUDERS LOCKED OUT

### **COMPLETE SECURITY**

Our Composite doors are fitted with the very latest in auto-fire multi point lock engineering. This multi deadbolt auto-fire lock has been rigorously tested to over 50,000 cycles and is fully compliant to PAS-24 security standards. Unlike other locks on the market the mechanism automatically engages when the door is closed, with no need to lift the handle, for optimal security and to minimise movement.

#### CYLINDERS YOU CAN TRUST

Our Composite Doors are all fitted with a ABS 3\* cylinder which are approved by the Police Security Association, passing with the Sold Secure Diamond grade- recognised as the highest security standard UK locks can conform to.

ABS cylinders feature advanced technology to combat against snapping, picking, drilling and bumping.

When attacked, a hidden pin within the hardened Molybdenum cam fires into action to create a barrier that would-be intruders can't get past.



#### **LOCK POSITIONING**

#### STANDARD AUTO-FIRE LOCK

An automatic mutli-point locking system featuring a four self-locking deadbolt latch to provide additional security



#### **HERITAGE AUTO-FIRE LOCK**

The aesthetics of a traditional rim latch positioning, but incorporates the latest high security auto-fire technology

### CERTASS

Certass was set up in 2006 and is a Competent Person Scheme that regulates the double glazing industry. Its main function is to ensure that double glazing installations follow Building Regulations and also protects the buyer's interests and installation quality.

We follow strict installation standards set out by Certass and have extent knowledge about local building regulations because of both of these your installation will be completely compliant with regulations and extremely high quality. As members of the Competent Person Scheme, we will issue you with a certificate of compliance once your installation has been complete.



### FRAME OPTIONS

### CHOOSE FROM 11 COLOURS & 2 TYPES



#### **OUTER FRAME OPTIONS**


Choose from either a chamfered or sculptured outer frame in any of the colours shown above.



#### **INVISIEDGE COLOURS**

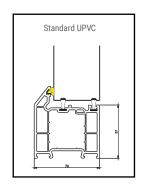
Our technically advanced InvisiEdge system gives a seamless colour edge to the door faces maintaining perfect aesthetics whilst ensuring up to 100% moisture resistance.

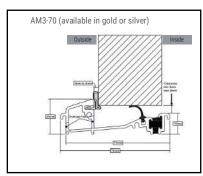
White InvisiEdge comes as standard. We utilise brown or caramel to compliment Rosewood, Oak and Irish Oak. Grey InvisiEdge compliments Anthracite Grey, Schwarzbraun and Black doors.

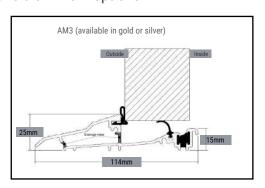


#### **THRESHOLDS**

Our three threshold choices include standard uPVC or two aluminium options.







## **DOOR COLOUR OPTIONS**

### CHOOSE FROM 16 COLOURS INSIDE & OUTSIDE

We have 16 colours for you to choose which can be used on the outside or inside of your composite door. and 11 frame colours This means you can mix and match colours creating something that stands out and looks great on the front of your house.



01543 674 404

### TRADITIONAL BESTSELLERS

#### **WHITMORE**

It's the most popular door style in the UK for a reason because it works with just about every house type.







#### **BUXTON**

The Buxton's versatile design means the overall appearance can be totally transformed with whichever glazing you choose.



Simplicity



Abstract



Beaumont



Diamond Cut



Elegance



Horizon





Modena



Numbers



Reflections



Prairie



Blinds

#### **WINSLOW 3**

Bring in more light by adding additional glazing panels to your door. Choose from eight striking designs.







Reflections













Victorian Border



Zinc Star



Classic



#### **ELMHURST**

Similar to the Whitmore but with an elegant twist, the Elmhurst offers a softer look with curved arch glazing.











Classic

Simplicity

Elegance



#### **AXWELL**

The strikingly square glass of the Axwell makes a bold statement for your home.



Art Deco



Dorchester



Edwardian



Kensington



Mayfair



New Orleans



Numbers



Oak Park



#### **GRAFTON**

Enhance the curve of this glazed panel with your choice of eight compelling glazing options.



Classic



Diamond Cut



Elegance



Numbers



Reflections



Prairie



Simplicity



Zinc Star



#### **MIDDLETON 4**

Following in the Middleton theme, this door gives the option of letting in more light with the inclusion of 4 glazing panels.



















Reflections







Mayfair







### **WALCOT**

The Walcot door offers a large and bright glazing panel, similar to the Hatton but giving space to include accessories such as a letterbox.



Aurora



Beaumont



Horizon



Linear



New Orleans



Prairie





Richmond



Simplicity



#### **MIDDLETON 2**

The Middleton door complements authentic Edwardian and Georgian architecture with the option to include glazing in the top panels.



Crystal Flowers



Reflections





Greenwich



Simplicity



Dorchester



Linear



Mayfair



Zinc Star




Classic



#### **WINSLOW 1**

The Winslow features an eye-catching half-moon panel that can either be solid or glazed for the desired effect.





#### **HARLINGTON**

With its glazing aperture set high above long elegant solid panel detailing, the Harlington adds an aspect of grandeur to your home.




Mayfair

Numbers



### **ASTON**

This confident and simple door makes a stylish addition to any home. Available solid or glazed with eleven glass options, the Aston is a door you can count on.





#### **HIGHBURY**

The Highbury is a truly traditional design with an edge, incorporating clean, crisp glazing angles for a classic style.

Border



Zinc Star



Classic



## **MODERN BESTSELLERS**

#### **MOWBRAY**

This confident and simple door makes a stylish addition to any home. Available solid or glazed with eleven glass options, the Aston is a door you can count on.







#### **RUTLAND**

It doesn't get any more contemporary than the modern design of our Rutland door taking advantage of full length glazing.

















### **SUSSEX**

The head-turning visual impact of the Sussex leaves an impression that is built to last.







0













#### **KENT**

The Kent door really is unique with its glazing design almost going full circle. This style looks equally good with one of the comprehensive glass designs as it does with simple satin glass.





#### **YORK**

Murano

Our York door pairs perfectly with classic or modern door furniture, such as traditional or bar handles.

Zinc Star





#### **SOMERSET**

The rectangular glazing is the perfect companion to the sleek linear grooves of the Somerset door.





#### **FIFE**

Our Fife door style sits comfortably in either a classic or contemporary setting. Use one of our eight glazing options to make the right statement about your home.



Art Deco



Dorchester



Edwardian



Kensington



Mayfair



New Orleans



Numbers




Oak Park



#### **CLIFTON**

This highly-desirable contemporary door style works well with either standard or traditional range of handles.





#### **RICHMOND**

Blinds

Horizon


The Richmond design can be complemented with our stainless-steel bar handle for a truly contemporary look.





#### **SUTHERLAND**

An offset glazed variation of the Rutland door.







#### **CORNWALL**

A quirky take on the cottage style of door, the diamond shaped glazing of the Cornwall creates a nautical look and can be personalised with one of six tasteful glass designs.







#### WELLINGTON

The Wellington utilises two glazing panels for double visual impact. Combined with a large range of decorative glass options, the Wellington can be adapted to suit almost every style.





#### **HATTON**

Perfect for dark or smaller hallways, the Hatton offers maximum opportunity to let in the light with its full panel glazing.

Orleans



Chelsea



Aspen



Aurora



Border

Star

Strand



#### **ABERCORN**

This highly-desirable contemporary door style works well with either our standard range of handles or upgrade range of stainless-steel bar handles.





#### **MONTROSE**

With its leading-edge design, our Montrose door uses glazing to bring a touch of sophistication to your home.

Modena

Simplicity

Reflections





#### **WESTMINSTER**

Offering one of the largest ranges of decorative glazing options, you can distinguish the design of your Westminster door to suit your property.





#### **HAMILTON**

Orleans

The six decorative glass options available on the Hamilton door gives a variety of style effects from retro and heritage to a more modern look.

Border

Star

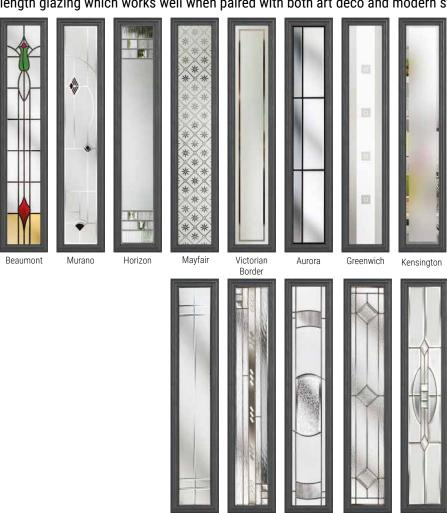


Modena



#### **BEDFORD**

We've gone to great lengths to offer this contemporary style door featuring full length glazing which works well when paired with both art deco and modern styles.





#### **BRAMPTON**

The classic cottage style of the Brampton door is available in a traditional solid option as the Norfolk door or add square glazing to achieve the visual effect you desire.





Bullseye



Kensington



Greenwich



Aurora



Simplicity

Modena

Sticks



Masterline

## **SOLID RANGE**



**WINSLOW** 



**NORFOLK** 



**GLOUCESTER** 



**ASTON** 



**MIDDLETON** 



**WHITMORE** 



**CAMBRIDGE** 

### EXTEND YOUR NEW DOOR

### **MATCHING SIDE PANELS**

Expand your new composite door with matching side panels, to make an even greater impact to your home. Available in the door styles shown below, matched to your specification.



### CHOOSE YOUR PATTERN

## **COMPLEMENTARY BACKING GLASS**

With seven different patterns to choose from, there is always a style to suit







SATIN



**MINSTER** 



**AUTUMN** 



**EVERGLADE** 



**STIPPOLYTE** 



**CONTORA** 



### CUSTOMISE YOUR NEW DOOR

### **CHOOSE YOUR ACCESSORIES**

We have a selection of beautiful and stylish accessories to perfectly complement your choice of door. Whether your door is contemporary or traditional, you can find the perfect accessories to make your composite door stand out

#### STANDARD RANGE



Not Available in White, Black

or Antique Black

**ESCUTCHEONS** 



**KNOCKERS** 







Urn with Viewer



**LETTERPLATE** 



DOOR RESTRICTOR



**AVAILABLE COLOURS** 



#### TRADITIONAL RANGE





HANDLE COLOURS

**KNOCKERS** 

Handmade Spire



Bullring

KNOCKER COLOURS



**LETTERPLATE** 



Architectural Letterplate

**KNOBS** 

Regal



Traditional Knob

LETTERPLATE & KNOB COLOURS



#### **COASTAL BLU RANGE**

The Coastal range has been designed for enhanced performance and durability and are arguably the best quality on the market. The range is made from 316 marine grade stainless steel, compared to the industry-standard of 304, giving it the best long-term resistance to corrosion in coastal locations, supported by a 'best in class' lifetime guarantee.













WWW.UNISEAL-UK.CO.UK